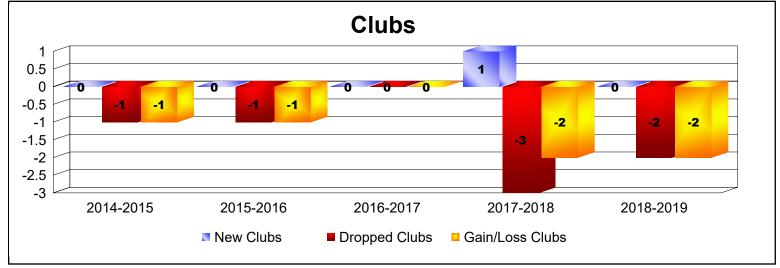
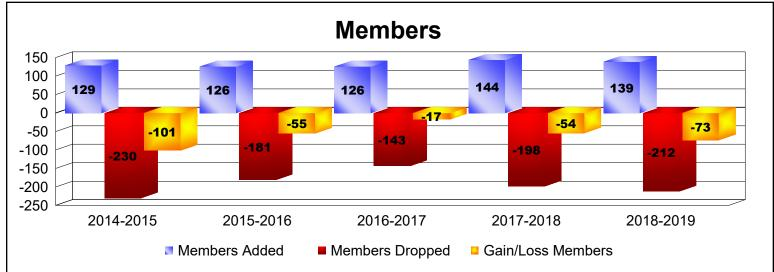
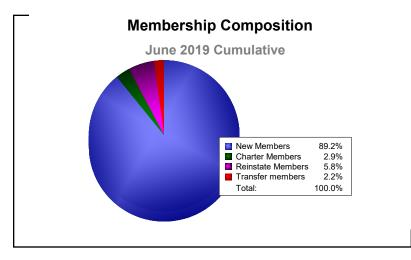
District 25 E

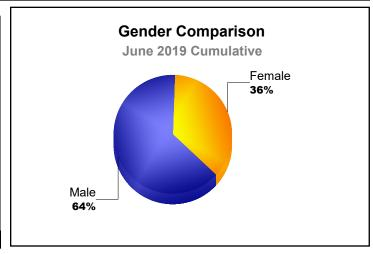
As of June 2019 Cumulative

Year	New Clubs	Dropped Clubs	Gain/ Loss Clubs	New Members	Charter Members	Reinstate Members	Transfer Members	Total Member Added	Total Members Dropped	Gain/ Loss Members
2014-2015	0	-1	-1	108	3	7	11	129	-230	-101
2015-2016	0	-1	-1	105	1	7	13	126	-181	-55
2016-2017	0	0	0	117	5	2	2	126	-143	-17
2017-2018	1	-3	-2	116	20	2	6	144	-198	-54
2018-2019	0	-2	-2	124	4	8	3	139	-212	-73
Average	0	-1	-1	114	7	5	7	133	-193	-60









MBR0065 Page 1 of 1 10/23/2019 1:29:20PM